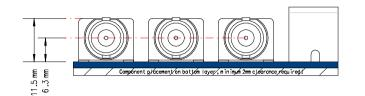
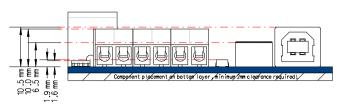
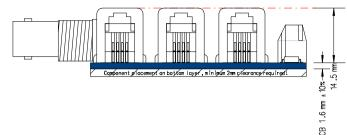
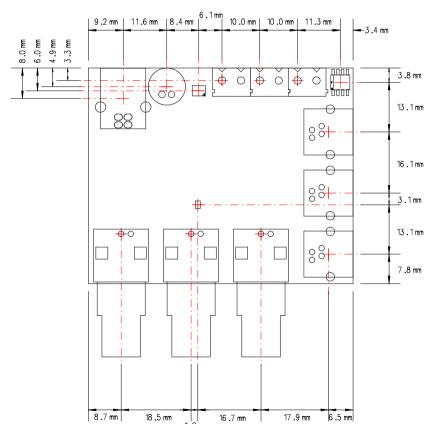
Side View - Component Heights

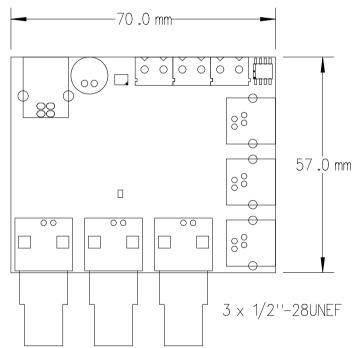


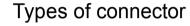


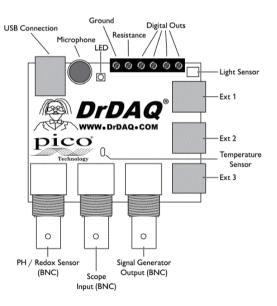


Birds Eye View - Component positioning along PCB edge Component Outlines & PCB Exported directly from PCB program









Title: DrDAQ Dimensions Drawing Drwg No. DO 188-3

Copyright © 2011 Pico Technology Ltd.

Created: GB Date: 24FEB2011 Checked: PW

Date: 04MAR2011

Dimensions Are In Millimetres Drawing scale 1:1at A4



All dimensions are typical values and may vary.